

Verification-Steps to Unlock Financial Aid

WILL BEGIN IN A MOMENT



Join our mailing list:

FAMEmaine.com/join

Connect with us:

- FAME Maine
- FAME.Maine
- @FAMEMaine
- **FAMEMaine**







Nikki Vachon College Access Counselor Finance Authority of Maine

- ✓ What is Verification?
- ✓ How do you know if a FAFSA was selected?
- ✓ What is required?
- ✓ How to get it

(For 2021-22 FAFSA)



What is **verification**?

Students apply for financial aid by providing info about their household on the FAFSA.

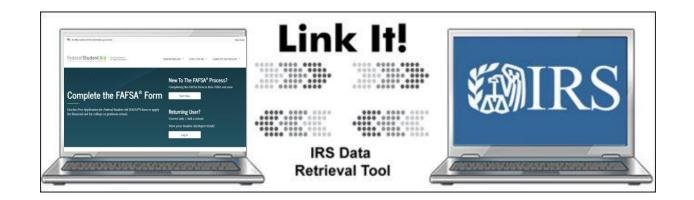
Verification is the process your school uses to confirm that the data reported on your FAFSA is accurate. If you're selected for verification, your school will request additional documentation that supports the information you reported.







- Nationally 18% of FAFSA filers selected since 10/1/2020 (compared to 30% in previous years)
- **Some colleges verify some or 100% of applicants
- Does NOT mean anything done wrong
- Those that <u>do not</u> use IRS Data Retrieval on the FAFSA are <u>MUCH</u> more likely to be selected





How will I know I was selected?



- □Log in to **FAFSA.gov**
- □Click on "View or Print your Student Aid Report"

My FAFSA - 2021-2022

STUDENT INFORMATION Welcome, first last! 2021-2022 2020-2021 Current Application Status: Processed Successfully Congratulations, your FAFSA was successfully processed. What Happens Next Your FAFSA information was made available to the school(s) you listed on your FAFSA. · Your school(s) will use your FAFSA information to determine the aid you may be eligible to · Your school(s) will contact you if they need more information or to discuss your financial aid If you have questions about your financial aid package contact your school(s). You can also: · View or Print your Student Aid Report (SAR) Make FAFSA Corrections to make a change, add a school, or transfer IRS data into your FAFSA. Create a shareable file with some of your student information using MyStudentData Download.

Transaction History

Original Application

- Submitted: 10/01/2020
- Processed: 01/01/2021

FSA ID

Last Time, Date FSA ID Used: 09:44, 06/09/2020

FSA ID Status:

User Account Management

You can use your FSA ID to sign your FAFSA electronically or make corrections to your FAFSA.



EFC=Expected Family Contribution Check for the:



Processed Information



FAF .gov

2021-2022 Electronic Student Aid Report (

The SAR summarizes the information you submitted on your 2021-2022 Free Application for Federal SA (FAFSA).

Application Receipt Date: 12/1//2020

Processed Date: 12/15/202

EVECV Data

xxx-xx-1234 01 EFC: 0* DRN: 5022

apse A

> Comments About Your Information

Learn about federal tal benefits for education, including the American Opportunity Tax Credit (AOTC).

Based on the information we have on record for you, your EFC is 0. You may be eligible to receive a Fed Pel Grant and other federal statement aid. Your school will use your EFC to determine your financial aid eligible to federal grants, loans, and work-study, and possible funding from your state and school.

Your FAFSA has been selected for review process called verification. Your school has the authorized to request copies of certain financial docume. From you (and your spouse).

There is a limit to the total amount of Fede. Soll Grants that a student may received a school years. Based on information reported to a school years. Based on information reported to a school years. UDS) by the schools you have attended, you have received Pell Grants for the equivalent one-half school years.

There is a limit to the total amount of subsidized Federal student loans that you may in https://StudentAid.gov and select Types of Aid/Loans for more information.

WHAT YOU MUST DO NOW (Use the checklist below to make sure that all of your issues al

If you need to make corrections to your information, click 'Make FAFSA Corrections' on your FSA ID. If you need additional help with your SAR, contact your school's financial icon on the FAFSA home page. If your mailing address or e-mail address changes, you online.

Based on your EFC of 0, you may be eligible to receive a Federal Pell Grant of up to year provided you have not met or exceeded the lifetime limit established for the Federal Pell Grant of the Federal



It's mentioned in the comments.

Also see "WHAT YOU. MUST DO NOW"

Processed Information



FAFSA.gov 2021-2022 Electronic Student Aid Report (SAR)

The SAR summarizes the information you submitted on your 2021-2022 Free Application for Federal Student Aid (FAFSA).

Application Receipt Date: 12/14/2020

xxx-xx-1234 01

Processed Date: 12/15/2020

EFC: 0* DRN: 5022

◆Collapse All

Comments About Your Information

Learn about federal tax benefits for education, including the American Opportunity Tax Credit (AOTC).

Based on the information we have on record for you, your EFC is 0. You may be eligible to receive a Federal Pell Grant and other federal student aid. Your school will use your EFC to determine your financial aid eligibility for federal grants, loans, and work-study, and possible funding from your state and school.

Your FAFSA has been selected for a review process called verification. Your school has the authority to request copies of certain financial documents from you (and your spouse).

There is a limit to the total amount of Federal Pell Grants that a student may receive, which is the equivalent of 6 school years. Based on information reported to the National Student Loan Data System (NSLDS) by the schools you have attended, you have received Pell Grants for the equivalent of between one and one and one-half school years.

There is a limit to the total amount of subsidized Federal student loans that you may receive. Visit https://StudentAid.gov and select Types of Aid/Loans for more information.

WHAT YOU MUST DO NOW (Use the checklist below to make sure that all of your issues are resolved.)

If you need to make corrections to your information, click 'Make FAFSA Corrections' on the 'My FAFSA' page using your FSA ID. If you need additional help with your SAR, contact your school's financial aid office or click the 'Help' icon on the FAFSA home page. If your mailing address or e-mail address changes, you can make the correction online.

Based on your EFC of 0, you may be eligible to receive a Federal Pell Grant of up to \$6,345 for the 2021-2022 school year provided you have not met or exceeded the lifetime limit established for the Federal Pell Grant program.

EVECV Data



If selected for verification...

- □ Did you/your parents file a tax return?
- ☐ If so, did you/your parents use IRS Data Retrieval?

27c. Student's High School State:	IA .
28. First Bachelor's Degree before 2021-2022 School Year?	NO
29. Student's Grade Level in College in 2021-2022:	NEVER ATTENDED COLLEGE/1ST YR
30. Type of Degree/Certificate:	1ST BACHELOR'S DEGREE
31. Interested in Work-study?	DON'T KNOW
32. Student Filed 2019 Income Tax Return?	ALREADY COMPLETED
33. Student's Type of 2019 Tax Form Used:	
34. Student's 2019 Tax Return Filing Status:	
35. Student Filed Schedule 1?	
36. Student's 2019 Adjusted Gross Income:	Transferred from IRS
37. Student's 2019 U.S. Income Tax Paid:	Transferred from IRS
38. Student's 2019 Income Earned from Work:	\$1,500
39. Spouse's 2019 Income Earned from Work	
40. Student's Total of Cash, Savings, and Checking Accounts:	\$500
41. Student's Net Worth of Current Investments:	\$0
42. Student's Net Worth of Businesses/Investment Farms:	\$0





Washington County
Community College
Discover Choices • Create Success

Candy Kane 29 Candy Crush Lane North Pole, Me 04600

Dear Candy:

Thank you for submitting your 2020-2021 FAFSA (Free Application for Federal Student Aid) to Washington County Community College. Your file has been selected for verification by the Department of Education. Before we can make a determination of your financial aid eligibility you must submit additional information.

Please provide the following documentation:

FA - Notification of Outside Sources

FA - Dep Verif Worksheet- 2021

Parents W-2

Parent 2018 Signed Income Tax Return

Please provide these documents within two weeks from the date of this letter. Once your paperwork is received, we will finalize our decision and notify you regarding your award as soon as possible.

Financial Aid funds may not be available for purchasing your textbooks or tools. Please plan to have alternate funding available at the start of each semester.

If you have any questions, please contact me at (207) 454-1033 or lftzsimmons@wccc.me.edu. Fax (207) 454-1018

Sincerely,

Linda L. Fitzsimmons
Director of Financial Aid

Dependent / 2019-2020 School Year

"Your file has been selected for verification by the Department of Education ..."





Things to get together:

Student's

2019 Federal Tax Return (sign & date it)

2019 W-2's

Copy of your High School Diploma

Your Parent's

2019 Federal Tax Return (have them sign & date it)

Schedules on their 1040

2019 W-2's



What is Required to be Verified?

	V1 Standard Tracking Group	V4 Custom Tracking Group	V5 Aggregate Tracking Group
Tax Filers			
Adjusted Gross Income			
U.S. Income Tax Paid			
Untaxed Portions of Individual Retirement Account (IRA) Distributions and Pensions			
IRA Deductions and Payments			
Tax Exempt Interest Income			
Education Tax Credits			
Nontax filers			
Income Earned from Work			
Number of Household Members			
Number in College			
High School Completion Status			•
Statement of Identity & Statement of Educational Purpose			•



Do I Need to File a Tax Return?

For 2018: the minimum for single filing status if under age 65 is \$12,000.

- Head of Household under 65, \$18,000
- Married filing jointly under 65, \$24,000

For 2019: the minimum for single filing status if under age 65 is \$12,200.

- Head of Household under 65, \$18,350
- Married filing jointly under 65, \$24,400





Verification of **Taxable** Income Information

FAFSA data must be verified using either:

- Using the IRS Data Retrieval Tool (within the FAFSA); Or
- Submitting a signed (or preparer's SSN, EIN, or TIN listed) copy of the federal tax return;
- Submitting of Tax Return Transcript (From the IRS)

Request a Tax Return Transcript 3 ways:

- Go to IRS.gov. Click on "Get Tax Record"
- By calling the IRS at 1-800-829-1040
- By faxing or mailing a 4506T to the IRS

Request Online

What You Need

To register and use this service, you need:

- your <u>SSN</u>, date of birth, filing status and mailing address from latest tax return.
- · access to your email account,
- your personal account number from a credit card, mortgage, home equity loan, home equity line of credit or car loan, and
- a mobile phone with your name on the account.

What You Get

- · All transcript types are available online
- · View, print or download your transcript
- Username and password to return later


Get Transcript Online



Getting signatures

Effective December 11, 2020

(extension of waivers)



Institutions of Higher Ed (IHE) are permitted to waive the requirement for a parental signature in the event that it cannot be obtained, or accept a document signed and photographed and sent by email or text message attachment, on any verification documentation required to validate a student's title IV eligibility;

This waiver **expires** at the end of the payment period that begins after the date on which the Federally-declared national emergency related to COVID-19 is rescinded.

https://www.federalregister.gov/documents/2020/12/11/2020-27042/federal-student-aid-programs-student-assistance-general-provisions-federal-perkins-loan-program



Request for Transcript of Tax Return

- ▶ Do not sign this form unless all applicable lines have been completed.
- Request may be rejected if the form is incomplete or illegible.
- ▶ For more information about Form 4506-T, visit www.irs.gov/form4506t

OMB No. 1545-1872

	Name shown on tax return. If a joint return, enter the name shown first.	1b First social security number on tax return, individual taxpayer identification number, or employer identification number (see instructions)			
а	f a joint return, enter spouse's name shown on tax return.	2b Second social security number or individual taxpayer identification number if joint tax return			
	Current name, address (including apt., room, or suite no.), city, sta	te, and ZIP code (see instructions)			
	Previous address shown on the last return filed if different from line	3 (see instructions)			
C	ustomer file number (if applicable) (see instructions)				
	Effective July 2019, the IRS will mail tax transcript requests only to for additional information.	your address of record. See What's New under Future Developments on			
	Transcript requested. Enter the tax form number here (1040, 10 number per request. ► 1040	365, 1120, etc.) and check the appropriate box below. Enter only one tax for			
	changes made to the account after the return is processed. Tra	tax return as filed with the IRS. A tax return transcript does not reflect anscripts are only available for the following returns: Form 1040 series, -L, and Form 1120S. Return transcripts are available for the current year requests will be processed within 10 business days			
	assessments, and adjustments made by you or the IRS after the	status of the account, such as payments made on the account, penalty return was filed. Return information is limited to items such as tax liability most returns. Most requests will be processed within 10 business days			
	Record of Account, which provides the most detailed information as it is a combination of the Return Transcript and the Account Transcript. Available for current year and 3 prior tax years. Most requests will be processed within 10 business days				
	Verification of Nonfiling, which is proof from the IRS that you did not file a return for the year. Current year requests are only available after June 15th. There are no availability restrictions on prior year requests. Most requests will be processed within 10 business days				
	these information returns. State or local information is not includ transcript information for up to 10 years. Information for the current example, W-2 information for 2016, filed in 2017, will likely not be a	series transcript. The IRS can provide a transcript that includes data from ed with the Form W-2 information. The IRS may be able to provide this year is generally not available until the year after it is filed with the IRS. For variable from the IRS until 2018. If you need W-2 information for retirement -800-772-1213. Most requests will be processed within 10 business days .			
	n: If you need a copy of Form W-2 or Form 1099, you should first our return, you must use Form 4506 and request a copy of your ret	contact the payer. To get a copy of the Form W-2 or Form 1099 filed urn, which includes all attachments.			
	Year or period requested. Enter the ending date of the year of years or periods, you must attach another Form 4506-T. For neach quarter or tax period separately. 12 / 31 / 19	or period, using the mm/dd/yyyy format. If you are requesting more than for equests relating to quarterly tax returns, such as Form 941, you must enter			
tic	n: Do not sign this form unless all applicable lines have been comp	pleted.			
reh ify atu	ation requested. If the request applies to a joint return, at least older, partner, managing member, guardian, tax matters partner that I have the authority to execute Form 4506-T on behalf of the re date. Inatory attests that he/she has read the attestation clause and up	e name is shown on line 1a or 2a, or a person authorized to obtain the to one spouse must sign. If signed by a corporate officer, 1 percent or mor executor, receiver, administrator, trustee, or party other than the taxpayer, e taxpayer. Note: This form must be received by IRS within 120 days of the on so reading declares that he/she Phone number of taxpayer on line			
ha	s the authority to sign the Form 4506-T. See instructions.	1a or 2a			
n	Signature (see instructions)	Date			
	Title (if line 1a above is a corporation, partnership, estate, or trust)				
re					

Tax Return Transcripts

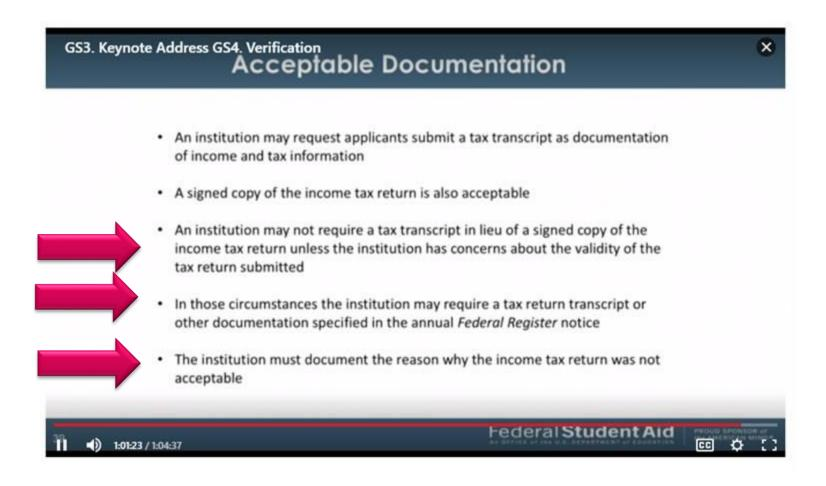
Form 4506T

- Fill in lines 1-4 (demographic info)
- Recommended for line 5 "Customer File Number": Use student ID# (do not include parts of the tax payer SSN)
- Line 6 enter "1040"
- Check off 6a
- Line 9 enter "12/31/19" (for AY 21-22)
- Check off that "Signatory attests..."
- Phone Number, sign & date



Acceptable Documentation for Tax Filers

From Nov 2019 FSA Conference: Verification Session





What about Tax Filing Extensions?

2021-22 FAFSA requires **2019** taxes and the FAFSA became available on October 1, 2020.

- Extensions are automatically granted to extend until Oct. Taxes should now have been filed by the time the FAFSA is available but....
- Extensions beyond the automatic 6 month extension require:
 - a copy of the IRS's approval of an extension beyond the automatic six-month extension for tax year 2019.
 - Verification of non-filing from the IRS dated on/after October 1, 2020.
 - copies of all their 2019 W-2 forms (or equivalent), and
 - if self-employed, a signed statement with the amounts of their AGI and U.S. income taxes paid for tax year 2019.



What about Tax Amendments?

To complete verification you will need **One of the following:**

What it was

✓ Tax transferred in to the FAFSA using the IRS Data Retrieval Tool with all the information from the original tax return; **or**



- ✓ an IRS tax return transcript (which does not have to be signed); or
- ✓ A signed copy of the tax return;

What was corrected

And

a signed copy of the 1040X form that was filed





What about those who are victims of tax-related identity theft?

Victims of identity theft who cannot get a return transcript or use the DRT can verify income with:

- ✓ a Tax Return DataBase View (TRDBV) transcript as well
- ✓ as a signed and dated statement indicating that they were victims of tax-related identity theft and that the IRS is aware of it.

You can obtain a TRDBV by calling the IRS's Identity Protection Specialized Unit (IPSU) at 800-908-4490.

*Those who have tried and cannot obtain a TRDBV transcript may instead submit a copy of the tax return or another official IRS transcript or equivalent IRS document if it includes all of the income and tax information required to be verified.



Parent Questions for Tax Filers Only Parent Student School Selection Sign & Submit Confirmation Demographics Demographics Financials Financials PARENT INFORMATION Did your parents have any of the following items in 2019? Enter amounts for all that apply. Combat pay or special combat pay. This should be zero for enlisted persons and warrant officers (including commissioned warrant officers) because their combat pay is entirely nontaxable. Only enter taxable combat pay included in your parents adjusted gross income. .00 Student college grant and scholarship aid reported to the IRS in your parents' income, Includes AmeriCorps benefits (awards, living allowances, and interest accrual payments), as well as grant and scholarship portions of fellowships and assistantships. .00 Education credits (American Opportunity Tax Credit or Lifetime Learning Tax Credit) from IRS Form 1040 Schedule 3-line 3 .00 Untaxed portions of IRA distributions and pensions from IRS Form 1040-lines (4a + 4c) - (4b + 4d). Exclude rollovers. If negative, enter a zero here. 0 .00 IRA deductions and payments to self-employed SEP, SIMPLE, Keogh, and other qualified plans from IRS Form 1040 Schedule 1-total of lines 15 + 19 0 .00 Tax exempt interest income from IRS Form 1040-line 2a 0

Rollovers

Under "Untaxed Income":

Untaxed portions of IRA Distributions are listed on the FAFSA.

**However - rollovers are <u>excluded</u> from the FAFSA.

Rollover: a transfer of funds from one eligible retirement account to another. Not a taxable event, but listed on the 1040.

Financial Aid Office will need to collect a signed statement certifying that the untaxed pension or IRA distribution contained a rollover.



Acceptable documentation:

- √(1) A signed statement certifying—
 - (a) That the individual has not filed and is not required to file a 2019 income tax return; and
 - (b) The sources of 2019 income earned from work and the amount of income from each source;
- ✓(2) A copy of IRS Form W–2 for each source of 2019 employment income received or an equivalent document;



AND

✓(3) Except for dependent students, Verification of Nonfiling (VNF) from the IRS or other relevant tax authority dated on or after October 1, 2020.

OR

✓ If unable to receive VNF, schools can accept a signed statement certifying that the individual has attempted to obtain the VNF from the IRS or other tax authorities and was unable to obtain the required documentation;

and

not filed a 2019 income tax return and are not required to file a tax return (for verification of 2021-22 FAFSA);

and

 listed the sources of any 2019 income and the amount of income from each source. If self-employed, the signed statement must also include the amount of AGI and U.S. income tax paid for the applicable tax year.



Request for Transcript of Tax Return

Do not sign this form unless all applicable lines have been completed.
 Request may be rejected if the form is incomplete or illegible.

OMB No. 1545-1872

For more information about Form 4506-T, visit www.irs.gov/form4506t

Tip	Use Form 4506-T to order a transcript or other return information free of charge. See the product list below. You can quickly request transcripts by using
our	automated self-help service tools. Please visit us at IRS.gov and click on "Get a Tax Transcript" under "Tools" or call 1-800-908-9946. If you need a copy
of y	your return, use Form 4506, Request for Copy of Tax Return. There is a fee to get a copy of your return.

	Name shown	shown on tax return. If a joint return, first.	enter the name	e 1b First social security number on tax return, individual taxpayer iden number, or employer identification number (see instructions)					
2a	If a joir	it return, enter spouse's name shown	on tax return.	2b	Second social sec identification num			al taxpayer	
3	Curren	t name, address (including apt., roon	n, or suite no.), city, s	tate, and	d ZIP code (see instru	uctions)			
4	Previo	us address shown on the last return f	iled if different from I	ine 3 (se	e instructions)				
5 C	ustom	er file number (if applicable) (see inst	ructions)						
		re July 2019, the IRS will mail tax tran ditional information.	nscript requests only	to your a	address of record. Se	ee What's N	ew under Futi	are Develop	ments on
6		script requested. Enter the tax form er per request. >	number here (1040,	1065, 11	120, etc.) and check	the appropri	ate box below	v. Enter only	one tax for
а	chan Form	rn Transcript, which includes most ges made to the account after the n 1065, Form 1120, Form 1120-A, For eturns processed during the prior 3 p	eturn is processed. m 1120-H, Form 11	Transcrip 20-L, and	ots are only available if Form 1120S. Return	for the folk n transcripts	owing returns: are available	Form 1040	series,
b	asses	unt Transcript, which contains informations, and adjustments made by we stimated tax payments. Account trans	ou or the IRS after th	e return	was filed. Return info	rmation is lir	mited to items	such as tax	liability
c		rd of Account, which provides the cript. Available for current year and 3						ot and the	Account
7		cation of Nonfiling, which is proof f June 15th. There are no availability re							
8	these transi exam	W-2, Form 1099 series, Form 1098 information returns. State or local in pript information for up to 10 years. Infile, W-2 information for 2016, filed in isses, you should contact the Social Ser	formation is not incl formation for the curre 2017, will likely not b	uded wit nt year is available	h the Form W-2 info s generally not availab e from the IRS until 2	rmation. The ole until the y 018. If you n	IRS may be ear after it is fil eed W-2 inform	able to prov led with the mation for re	ata from vide this IRS. For tirement
	n: If yo	ou need a copy of Form W-2 or Form im, you must use Form 4506 and req	1099, you should fin	st contac	t the payer. To get a	copy of the			
9	years	or period requested. Enter the end or periods, you must attach anoth	ding date of the yea er Form 4506-T. Fo	or perio	od, using the mm/dd	i/yyyy forma ly tax retur	t. If you are re	equesting morm 941, yo	nore than for ou must ent
• "		quarter or tax period separately.	12/31/19	_	/ /	/	/	/	/
		not sign this form unless all applicabl taxpayer(s). I declare that I am eit				10 or 20 or	a pareon out	horized to	obtain the t
informa shareh	ation r older, that I	equested. If the request applies to partner, managing member, guardia have the authority to execute Form	a joint return, at lea n, tax matters partr	st one s er, exec	pouse must sign. If utor, receiver, admin	signed by a istrator, trus	a corporate of tee, or party	fficer, 1 per other than t	rcent or mo he taxpayer
Sig	nator	r attests that he/she has read the att uthority to sign the Form 4506-T. See		upon so	reading declares tha	t he/she	Phone num 1a or 2a	ber of taxpo	ayer on line
Sign		Signature (see instructions)			Date				
Here	•	Title (if line 1a above is a corporation, par	rtnership, estate, or trus	t)	1				
	•	Spouse's signature			Date				
For Pri	vacy	Act and Paperwork Reduction Act I	Notice, see page 2.		Cat. No. 37	667N	F	orm 4506-	T (Rev. 6-201

Requesting a Verification of Non-Filing letter

Form 4506T

- Fill in lines 1-4 (demographic info)
- Recommended for line 5 "Customer File Number": Use student ID# (do not include parts of the tax payer SSN)
- Check off box 7
- Line 9 enter "12/31/19" (for AY 21-22)
- Phone Number, sign & date

Or online at IRS.gov

- Click on "Get Transcript Online"
- Cannot use toll free number or online "Get Transcript by Mail"



Acceptable documentation: (continued)

If no copy of the w-2 can be produced, they should request a duplicate from the employer who issued the original.

If the individual is unable to obtain a duplicate W–2 or an equivalent document in a timely manner, the institution may permit that individual to **provide a signed** statement, in accordance with 34 CFR 668.57(a)(6), that includes—

- (a) The amount of income earned from work;
- (b) The source of that income; and
- (c) The reason why the IRS Form W–2, or an equivalent document, is not available in a timely manner.





In relation to the W-2, the July 9, 2020 Electronic Announcement adds this guidance:

"During this period of national emergency, the Department is permitting institutions to accept a copy of a paystub, an employment offer letter, evidence of direct deposit from an employer, or other similar information for verification purposes.

In the case of foster care youth, given the unlikelihood that such students would have earned enough to require them to file taxes, we will permit the institution to accept a signed statement from the foster care youth that he or she earned less than the amount that triggers the requirement for taxpayers to file tax returns."



Sending Documents via Email

Can We Allow Students To Send Verification and Other Documents Via Email Due To Coronavirus?

- Yes, but only if adequate measures are taken to encrypt and protect sensitive data.
 - Options:
 - Submit the documentation through a secure online student portal.
 - Another option may be to have the student encrypt and passwordprotect an email attachment.

Automatic Zero EFC

 The parent(s) or independent student's* (and spouse's if applicable) combined was \$27,000
 OR LESS

AND

 Were you not required to file a Schedule 1 or filed a Schedule 1 only to report: capital gains, unemployment compensation, Alaska Permanent Fund dividends, educator expenses, IRA deductions, or student loan interest deductions

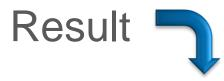
OR

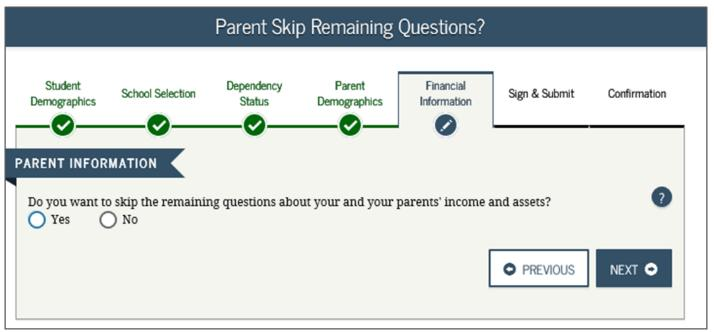
- One of the parents is a dislocated worker
 OR
- Any of the FAFSA household members received benefits during 2019 or 2020 from one of the following programs:
- Medicaid
- Supplemental Security Income (SSI)
- Supplemental Nutrition Assistance Program (SNAP)
- o Free or reduced school lunch
- Temporary Assistance for Needy Families (TANF)
- Special Supplemental Nutrition for Women, Infants & Children (WIC)

RESULT: The FAFSA will give you the option to skip all asset questions, as well as the student income section. Student will qualify for a zero EFC.

*Only independent students with dependents other than spouse are eligible for the Auto Zero EFC.

Special Situations – Auto-Zero EFC





https://ifap.ed.gov/efcformulaguide/attachments/2021EFC FormulaGuide.pdf Pg. 5-7



Special Situations – Auto-Zero EFC

"Students who are eligible for an automatic zero EFC.

- A <u>dependent</u> student must verify:
 - Parent's Adjusted Gross Income if they were tax filers <u>OR</u>
 - Parent's income earned from work if they were non-tax filers.
- An <u>independent</u> student must verify the following income & household size info:
 - The number of household members to determine if the student has any dependents other than a spouse." AND
 - The student and, if applicable, his spouse's Adjusted Gross Income if they were tax filers;
 OR
 - their income earned from work if they were non-tax filers;



Auto Zero Verification Items

Auto - Zero V1	Dependent Students	Independent Students
Parent - Tax Filer:		
Adjusted Gross Income		
Student (and spouse if applicable) - Tax filer: Adjusted Gross Income		
Nontax filers:		
Parent's Income Earned from Work		
Student's (and spouse if applicable) Income Earned from Work		
Number of Household Members		



Verification of Household Information

- Household size
- Number in college

https://ifap.ed.gov/electronicannouncements/092520VerificationSuggested TextPackage2122AY

Verification of Household Info

ALLFUNIV W

2021-2022 Suggested Verification Text

Number of Household Members and Number in College (Dependent Student)

Number of Household Members: List below the people in the parents' household. Include:

- The student.
- The parents (including a stepparent) even if the student doesn't live with the parents.
- The parents' other children if the parents will provide more than half of the children's support from July 1, 2021, through June 30, 2022, or if the other children would be required to provide parental information if they were completing a FAFSA for 2021–2022. Include children who meet either of these standards, even if a child does not live with the parents.
- Other people if they now live with the parents and the parents provide more than half of the
 other person's support, and will continue to provide more than half of that person's support
 through June 30, 2022.

Number in College: Include in the space below information about any household member, excluding the parents, who is, or will be, enrolled <u>at least half time</u> in a degree, diploma, or certificate program at an eligible postsecondary educational institution any time between July 1, 2021, and June 30, 2022, and include the name of the college.

If more space is needed, provide a separate page with the student's name and ID number at the top.

Full Name	Age		College	Will be Enrolled at Least Half Time (Yes or No)
Cool Student	18	Self	XYZ University	





Acceptable Documentation:

- High School Completion Status
 - HS diploma or equivalency (HiSET, GED, etc.)
 - High School Transcript with date diploma was awarded
 - US or foreign school
 - Homeschool credential (refer to state requirement)
 - In at least an Associate program, excelled but did not complete high school, get documentation from high school that they excelled academically in high school and document that student met admit policy for such students.

Identity and Statement of Educational Purpose (To Be Signed at the Institution)			
The student must appear in person at to (Name of Postsecondary Educational Institution)			
verify his or her identity by presenting an unexpired valid government-issued photo identification (ID), such as, but not limited to, a driver's license, other state-issued ID, or passport. The institution will maintain a copy of the student's photo ID that is annotated by the institution with the date it was received and reviewed, and the name of the official at the institution authorized to receive and review the student's ID.			
In addition, the student must sign, in the presence of the institutional official, the Statement of Educational Purpose provided below.			
Identity and Statement of Educational Purpose (To Be Signed in the Presence of a Notary)			
If the student is unable to appear in person at ${(\text{Name of Postsecondary Educational Institution})}$			
to verify his or her identity, the student must provide to the institution:			
(c) A copy of the unexpired valid government-issued photo identification (ID) that is acknowledged in the notary statement below, or that is presented to a notary, such as, but not limited to, a driver's license, other state-issued ID, or passport; and			
(d) The original Statement of Educational Purpose provided below, which must be notarized. If the notary statement appears on a separate page than the Statement of Educational Purpose, there must be a clear indication that the Statement of Educational Purpose was the document notarized.			
Statement of Educational Purpose			
I certify that I am the individual signing (Print Student's Name)			
this Statement of Educational Purpose and that the Federal student financial assistance I may receive will only be used for educational purposes and to pay the cost of attending for 2017–2018.			
(Name of Postsecondary Educational Institution)			
(Student's Signature) (Date)			
(Student's ID Number)			
Note: Please contact the financial aid office if you are unable to appear in person.			




Acceptable Documentation:Valid ID verified IN PERSON:

- - Unexpired valid government issued photo ID
 - Driver's license
 - ID card
 - Passport
 - College must document the date it was presented and the name of the authorized individual in the office that reviewed.
- Must sign & date the DOE version of Statement of Educational Purpose



Acceptable Documentation:

 If unable to appear in person at the school, the student must sign and submit the Statement of Educational Purpose, and must submit a copy of their ID with the statement signed by a notary public confirming that the student appeared before the notary public and presented the ID confirming their identity





Unable to document High School Completion

Electric Announcement May 15, 2020 – guidance for 19/20 & 20/21 years

Official documentation of high school completion or documentation of the equivalent of high school completion may be difficult for FAFSA applicants to obtain during this national emergency.

If unable, FAO may accept a signed and dated statement from the applicant in which he or she truthfully attests to his or her secondary school completion or the equivalent. The statement must indicate whether a high school diploma or the equivalent was obtained and date of completion (or approximate date).

https://ifap.ed.gov/electronic-announcements/051520UPDATEDGuidanceInterruptStudyRelCOVID19May2020

12/11/20 DOE issues a Federal Register that extends waivers & flexibilities to the end of the payment period following the end of the National Emergency.

https://www.federalregister.gov/documents/2020/12/11/2020-27042/federal-student-aid-programs-student-assistance-general-provisions-federal-perkins-loan-program



Verification (Part 668 Subpart E) https://ifap.ed.gov/electronic-announcements/040320UPDATEDGuidanceInterruptStudyRelCOVID19

- "For those borrowers in verification groups V4 or V5, the flexibilities listed below apply if the institution is unable to receive the required documents in person or by mail (e.g., qualified staff are not on campus to complete this task or students are not able to mail documents). These flexibilities also apply if the applicant or student is unable to provide the required documents in person or cannot provide notarized documents by mail.
- We suspend the in-person submission and notary requirements for V4 and V5 verification. The institution may allow an applicant or student to submit copies of the required verification documents electronically to the institution. This may occur by uploading a photo of the documents (including from a smartphone), PDF, or other similar electronic document through a secure school portal, by email, etc."





Federal Student Aid

DATA EXCHANGED UNDER FUTURE ACT

The law is very specific about the data items that can be exchanged between FSA and IRS. For example, the law lists the following data items for the FAFSA®:

- · Taxpayer identifying information
- Filing status
- Adjusted gross income
- Total exemptions claimed
- · Number of dependents
- That no return was filed
- Net earnings from self-employment, wages, and taxable income from a farming business
- · Total income tax
- Total received under American Opportunity and Lifetime Learning credits

- IRA distributions not in adjusted gross income
- IRA contributions and payments to selfemployment SEP, Keogh, and other plans deducted form income
- · Tax-exempt interest received
- Retirement pensions and annuities not included in adjusted gross income
- · That Schedule A, B, D, E, F, and H were filed
- Amount reported on Schedule C as net profit or loss



Sample Verification Worksheets

EDUCATION

Dependent Auto-Zero Student Worksheet 2021-2022 Your Free Application for Federal Student Aid (FAFSA) was selected by the U.S. Dept. of Education for a review Your Free Application for Federal Student Aid (FAFSA) was selected by the U.S. Dept. or Education for a reviecable "Verification." Being selected does not mean you've done anything wrong! It does require us, as your information provided on your application and document that it is correct. If there are difference

tion has been completed, so please complete all appli

your

	review the information and your fillation has been compared in prease contact us if you have	Ac
	review the information and your financial aid until verification has been compared by the your FAFSA information and your financial aid until verification has been compared to your financial aid until verification has	1
1	review the information and your financial your financial your FAFSA information and your financial aid until verification has been confact us if you never your financial aid until verification has been confact us if you never your financial aid until verification has been confact us if you never your factor for the confact with the form as soon as possible to our office. Please contact us if you never your factor with the form as soon as possible to our office.	Cit
1	sannot process your as soon as possess	CIE
1	We can't return this form of	1
1	review the information and your finance your FAFSA information and your finance your FAFSA information and your financial aid until verification has been confidence. Please contact us if you never your financial aid until verification has been confidence. Please contact us if you never your financial aid until verification has been confidence. Please contact us if you never your financial aid until verification has been confidence. Please contact us if you never your financial aid until verification has been confidence. Please contact us if you never your financial aid until verification has been confidence. Please contact us if you never your financial aid until verification has been confidence. Please contact us if you never your financial aid until verification has been confidence. Please contact us if you never your financial aid until verification has been confidence. Please contact us if you never your financial aid until verification has been confidence. Please contact us if you never your financial aid until verification has been confidence. Please contact us if you never your financial aid until verification has been confidence. Please contact us if you never your financial aid until verification has been confidence.	
1	3(42)	Sec
1	Student Last Name () Preferred Phone	
	Student Last Name () Preferred Phone	
	Tip Code	List
	Address (include apt. no.) Zip Code	
	Address (**	
	Parent Income for Work Information Parent Income for Work Information Did or your parent file taxes for 2019? If so, using the IRS Data Retrieval Tool is the best way to your parent file taxes for 2019? If so, using the IRS Data Retrieval Tool is the best way to your parent file taxes for 2019? If so, using the IRS Data Retrieval Tool is the best way to your parent file taxes for 2019? If so, using the IRS Data Retrieval Tool is the best way to your parent file taxes for 2019? If so, using the IRS Data Retrieval Tool is the best way to your parent file taxes for 2019? If so, using the IRS Data Retrieval Tool is the best way to your parent file taxes for 2019? If so, using the IRS Data Retrieval Tool is the best way to your parent file taxes for 2019? If so, using the IRS Data Retrieval Tool is the best way to your parent file taxes for 2019? If so, using the IRS Data Retrieval Tool is the best way to your parent file taxes for 2019? If so, using the IRS Data Retrieval Tool is the best way to your parent file taxes for 2019? If so, using the IRS Data Retrieval Tool is the best way to your parent file taxes for 2019? If so, using the IRS Data Retrieval Tool is the best way to your parent file taxes for 2019? If so, using the IRS Data Retrieval Tool is the best way to your parent file taxes for 2019? If so, using the IRS Data Retrieval Tool is the best way to your parent file taxes for 2019? If so, using the IRS Data Retrieval Tool is the best way to your parent file taxes for 2019? If so, using the IRS Data Retrieval Tool is the best way to your parent file taxes for 2019? If so, using the IRS Data Retrieval Tool is the best way to your parent file taxes for 2019? If so, using the IRS Data Retrieval Tool is the best way to your parent file taxes for 2019? If so, using the IRS Data Retrieval Tool is the best way to your parent file taxes for 2019? If so, using the IRS Data Retrieval Tool is the best way to your parent file taxes for 2019? If so, using the IRS Data Retrieval Tool is the best way to your parent fi	
	Parent Income for Work Information Parent Informa	
	work Information	
	parent Income for Work Information Did or your parent file taxes for 2019? If so, using the IRS Dooy Did or your parent file taxes for 2019? If so, using the IRS page 2. Did or your parent file taxes for 2019? If so, using the IRS page 2. For more information on this tool and how to use it, see page 2. For more information into my FAFSA.	
	parent interpretation of the taxes for 2019; heavy to use it, see pos	
	this tool and now to	
	Did or your information on this	
	For me applies.	rovio
	the ONE box tild a 2019 federal income information	
	Check the agrent(s) have file ansfer 2019 IRS lines and federal incomplete a signed of the	e enr
	My parties the FAFSA to transition in sequired to file a 2011 SAFSA. I have attached in	nstitu
	Within a sled of ale in a livithin the	
	Adv narent(3) The Data Retrieved	
	Check the ONE box that applies: Check the ONE box that applies: Check the ONE box that applies: My parent(s) have filed a 2019 federal income tax return and provided in the FAFSA to transfer 2019 IRS income information into my FAFSA. My parent(s) have filed a 2019 federal income tax return and provided in the FAFSA to transfer 2019 IRS income information into my FAFSA. My parent(s) have filed or are required to file a 2019 federal income tax return and provided in the fafs A 1 have attached a signed of income tax return and provided in the fafs A 1 have attached a signed of the fafs A 2019 federal income tax return and provided in the fafs A 2019 federal income tax return and provided income tax ret	
	Check the ONE box that Up. My parent(s) have filed a 2019 federal microme information matter than the FAFSA to transfer 2019 IRS income information matter at return and within the FAFSA to transfer 2019 IRS income information matter at required to file a 2019 federal income tax return and within the FAFSA. I have attached a signed of more to use the IRS Data Retrieval Tool within the FAFSA. I have attached file a 20 not to use the IRS Data Retrieval Tool within the FAFSA. I have attached file a 20 not out to use the IRS Data Retrieval Tool within the FAFSA. I have attached file a 20 not use file a	
	2019 in Supere employed and W-2s, completions on how to superiors	
	My parent(s) was parent(s) 2022	
	have attached Monfiling* (See page	
	Verification of North	
	v. Name	
	Employer's Name	
	My parent(s) have not filed and are not required to file a 2019 federal if My parent(s) have not filed and are not required to file a 2019 federal if Note that the second seco	
	My parent(s) have not filed and are not required to file a 2019 federal. My parent(s) have not filed and are not required to file a 2019 federal. My parent(s) 2019. Income earned from work in 2019. I have attached my parent(s) 2019 income earned from work in 2019. I have been unable to obtain Verification.	
	My parent(s) have not filed and are not required to my parent(s) ZOLA income earned from work in 2019. I have attached my parent(s) Tolay income earned from work in 2019. I have attached my parent(s) ZOLA income earned from work in 2019. I have attached my parent(s) ZOLA income earned from work in 2019. I have attached my parent(s) ZOLA income earned from work in 2019. I have been unable to obtain Verification (See page 3 for instructions on how to obtain an IRS Verification (See page 3 for instructions on how to obtain an IRS Verification (See page 3 for instructions on how to obtain a large from the company of t	
	not filed and at have attached by Verification of the	
	My parent(s) have my work in 2019. It to obtain an ins	
	ome earned from vertions on how to determ verification	
	nage 3 for instructs	
	My parent(s) have not like 2019. I have attended in the information report (See page 3 for instructions on how to obtain an IRS Verification (See page 3 for instructions on how to obtain Verification (See page 3 for instructions on how to obtain an IRS Verification (See page 3 for instructions on how to obtain an IRS Verification (See page 3 for instructions on how to obtain an IRS Verification (See page 3 for instructions on how to obtain an IRS Verification (See page 3 for instructions on how to obtain an IRS Verification (See page 3 for instructions on how to obtain an IRS Verification (See page 3 for instructions on how to obtain an IRS Verification (See page 3 for instructions on how to obtain an IRS Verification (See page 3 for instructions on how to obtain an IRS Verification (See page 3 for instructions on how to obtain an IRS Verification (See page 3 for instructions on how to obtain an IRS Verification (See page 3 for instructions on how to obtain an IRS Verification (See page 3 for instructions on how to obtain an IRS Verification (See page 3 for instructions on how to obtain an IRS Verification (See page 3 for instructions on how to obtain an IRS Verification (See page 3 for instructions on how to obtain an IRS Verification (See page 3 for instructions) (See page 3 for instructions) (See page 4 for instructions) (See page	
	Certification	
	raing this worksness reported	
	*If your parent(s) attempted, but note *If your parent(s) attempted, but note *Each person signing this worksheet certifies that all of the information report Each person signing this worksheet certifies that all of the information report Each person signing this worksheet certifies that all of the information report Parent Signature Parent Signature	
	*if your parents. Certification on page 2. Certification on page 2. Each person signing this worksheet certifies that all of the information report Each person signing this worksheet certifies that all of the information report Each person signing this worksheet certifies that all of the information report Each person signing this worksheet certifies that all of the information report Each person signing this worksheet certifies that all of the information report Each person signing this worksheet certifies that all of the information report Each person signing this worksheet certifies that all of the information report Each person signing this worksheet certifies that all of the information report Each person signing this worksheet certifies that all of the information report Each person signing this worksheet certifies that all of the information the information report Each person signing this worksheet certifies that all of the information the information report Each person signing this worksheet certifies that all of the information the information was reported on the information was reported on the information the information was reported on the information the information the information was reported on the information the	
	Student	

Return by mail to: School address

Dependent Student Verification Worksheet 2021-2022 Your Free Application for Federal Student Aid (FAFSA) was selected by the U.S. Dept. of Education for a review process called "Verification." Being selected does not mean you've done anything wrong! It does require us, as your school, to review the information provided on your application and document that it is correct. If there are differences between your FAFSA information and your financial documents, corrections may need to be made.

We cannot process your financial aid until verification has been completed, so please complete all applicable items, sign and return this form as soon as possible to our office. Please contact us if you have questions.

ordident Last Name	Student E		
Address (include apt. no.)	Student First Name	Student M.I.	Student ID Number
City	State		Student Date of Birth
Section A. Family	State	Zip Code	Preferred Phone Number

ection A: Family Information

.ist the people in your <u>parent(s)' household</u>, include:

- Your parent(s), including stepparent, (as listed on your FAFSA) even if you don't live with your pared Your parent(s)' other children, even if they don't live with your parent(s), if (a) your parent(s) w more than half of their support from July 1, 2021 through June 30, 2022, or (b) the children would by to provide parental information when applying for Federal Student Aid; and
- Other people if they now live with your parent(s) and your parent(s) provide more than half of the contract that the contract is a second to the contract that the contract is a second to the contract that the contract is a second to the contract that the cont and will continue to provide more than half of their support from July 1, 2021 through June 30, 1

rovide the name of the college being attended by any household member listed below, excluding pares e enrolled <u>at least half-time</u> in a degree, diploma, or certificate program at an eligible post-seconda istitution any time between July 1, 2021 and June 30, 2022.

9	Full Name			
	ruii Name	Age	Relationship	College
	Suzy Smith (example)	18	Self	XYZ College

Your Free Application for Federal Student Aid (FAFSA) was selected by the U.S. Dept. of Education for a review process as your school, to Your Free Application for Federal Student Aid (FAFSA) was selected by the U.S. Dept. of Education for a review process and document that it is correct. If there are differences between called "Verification." Being selected does not mean you've done anything wrong! It does require us, as your school, to made.

Called "Verification." Being selected does not mean you've done anything wrong! It does require us, as your school, to made. review the information provided on your application and document that it is correct. If there to be made. We cannot process Your financial aid until verification has been completed, so please complete all applicable items, We cannot process your financial aid until verification has been completed, so please complete a soon as possible to our office. Please Contact us if you have question Address (include apt. no.)

"		Student Students
Secti		-11 M I
Section A: Family Information		Student ID Number
st the people in	State	Number
· · · · · · · · · · · · · · · · · · ·	71-	Student

- List the people in your (the student's) household, include: Yourself, and Your spouse, if you are married, and
- Your spouse, if you are married; and Your children and your spouse's children if you or your spouse will provide more than half of their support Your children and your spouse's children if you or your spouse will provide more that one of they now live with you and you or your spouse provide more than har now live with you. from July 1, 2021 through June 30, 2022, even if a child does not live with you; and will continue to provide more than half of their support from July 1, 2021 through June 30, 2022. Provide the name of the college being attended by any household member listed below who will be post-secondary educational in Provide the name of the college being attended by any household member listed below heatward lune and lune and

-16		-second below wh	1022. 14/IQ
	Age	andary education	will be enrolled
Suzy Smith (example)	Relations	oelow who	distitution any time
miple)	18	College	
	Self		Will be enrolled at
1		XYZ College	least Half Time (Yes or
_		" 7	No) or



Verification Tax Return Transcript Matrix

2021–2022 FAFSA Information Requiring Verification	2021–2022 FAFSA Q# (Student and Parent)	2021–2022 ISIR Field# (Student and Parent)	2019 IRS Tax Return Transcript Item	2019 IRS 1040 Line # and/or Schedule Line #
Adjusted Gross Income	36 and 84	43 and 106	Adjusted Gross Income	8b
			For IRS Form 1040 Transcripts: —"Income Tax After Credits " less "Excess Advance Premium Tax Credit Repayment Amount" if taxes paid is negative, enter "0" (zero)	IRS Form 1040 Line 14
Income Tax Paid	37 and 85	44 and 107		minus Line 2 of Schedule 2
Education Credits	43a and 91a	50 and 113	Education Credit	Schedule 3 Line 3
IRA Deductions and Payments	44b and 92b	57 and 120	KEOGH/SEP Contribution Deduction + IRA Deduction Per Computer	Schedule 1 Line 15 plus 19
Tax Exempt Interest Income	44d and 92d	59 and 122	Tax-Exempt Interest	2a
Untaxed Portions of IRA Distributions and Pensions	44e and 92e	60 and 123	Annuities) minus (Taxable IRA Distributions + Taxable Pension/Annuity Amount) Exclude rollovers. If negative, enter "0" (zero)	(4a + 4c) minus (4b + 4d)





- Federal Register Notice of Information to be Verified for the 2021-2022 Award Year
 September 3, 2020 DOWNLOAD https://ifap.ed.gov/sites/default/files/attachments/2020-09/FR090320.pdf
- 2021-2022 FAFSA Verification Suggested Text September 25, 2020
 https://ifap.ed.gov/electronic-announcements/092520VerificationSuggestedTextPackage2122AY
- FAFSA Verification 20/21 IRS Tax Return Transcript Matrix November 26, 2019 https://ifap.ed.gov/electronic-announcements/112619fafsa2021verifiirstaxreturntranscriptmatrix
- Verification Q & As https://www2.ed.gov/policy/highered/reg/hearulemaking/2009/verification.html



Questions?

Finance Authority of Maine

5 Community Drive

P.O. Box 949

Augusta, ME 04332

800-228-3734

Education@FAMEmaine.com



FAME Maine



Fame.Maine



@FAMEMaine



FAMEMaine